

California's Paid Family Leave

Moments matter.

Paid Family Leave Claimant Overview
State Disability Insurance Program
Employment Development Department



1

Provides up to 8 weeks of partially paid leave in a 12-month period.

2

Can be used to bond with a new child or to care for an ill family member. 3

Can be used intermittently over a 12-month period.

4

There is no waiting period.
Payment begins the first day of leave.

5

You pay into the State
Disability Insurance (SDI)
program. It is not
government assistance.





Paid Family Leave and Caregivers

California's Paid Family Leave (PFL) pays eligible employees up to eight weeks of benefits to be there for the moments that matter most.

PFL Care provides partially paid leave if you are:

- Caring for a seriously ill or injured child, parent, parent-in-law, grandparent, grandchild, sibling, spouse, or registered domestic partner.
- ► Caring for an out-of-state or out-of-country family member.

You receive approximately 60 to 70 percent of your salary while using PFL.



Paid Family Leave and Bonding

PFL Bonding provides up to eight weeks of partially paid leave for mothers and fathers to bond with a new child within the child's first year.

- ► Use to bond with a biological, foster, or adopted child.
- ► Requires documentation showing proof of relationship such as the child's birth certificate, birth record, or foster/adoptive placement agreement.

You receive approximately 60 to 70 percent of your salary while using PFL.



Disability Insurance, Paid Family Leave, and New/Expecting Mothers

New mothers file for Disability Insurance (DI) followed by PFL, for example:

Pregnancy (4 weeks before birth) Recovery (6 - 8 weeks after birth) Recovery (8 weeks after recovery)*



Filing a Paid Family Leave Claim

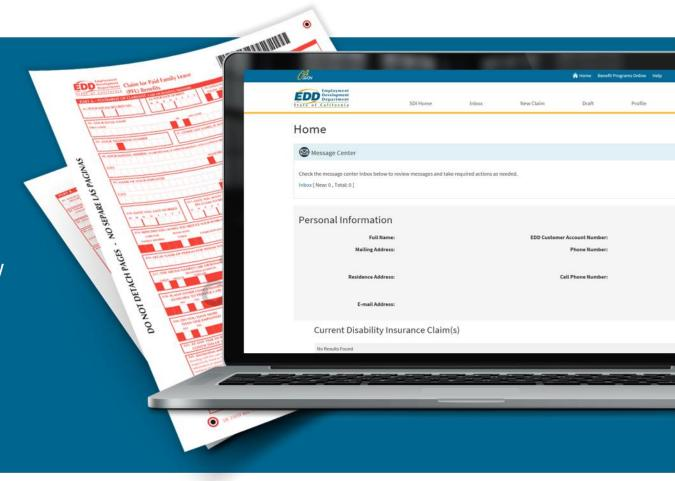
Complete and submit your PFL claim within 41 days from the date your family leave begins by:



SDI Online: Filing electronically through SDI Online is strongly recommended because it expedites the review process.



Mail



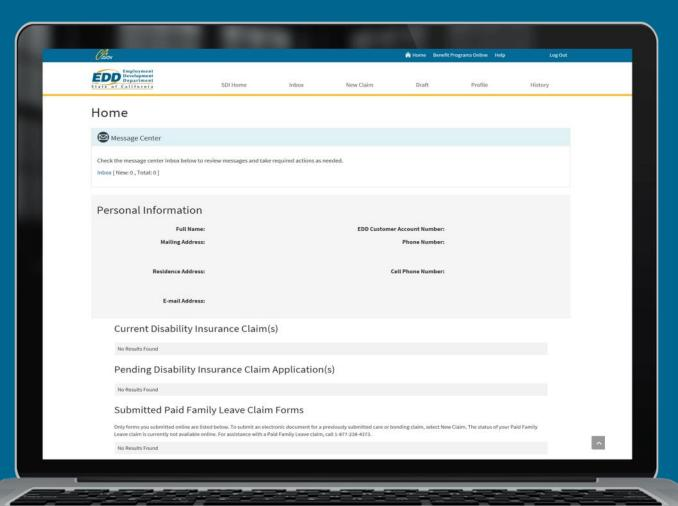


Paid Family Leave and SDI Online



SDI Online is a fast, convenient, and secure way to submit your PFL claim online. If you file electronically, do not send in the paper form.

Create or access your account by visiting **SDI Online**.





PART A - STATEMENT OF	(PFL) Benefits CLAIMANT (CARE OR BONDING	PROVIDER)		501F10161
A1, YOUR SOCIAL SECURITY NO	D. A2. YOUR DATE OF B	RTH A3. LANC	UAGE YOU PREFER TO USE ESPANOL OTHER (PRINT BELOW)	
A4. YOUR LEGAL NAME				AS. YO
FIEST NAME	MI	LAST NAME		
A6. YOUR TELEPHONE NUMB	EP AZ OTUEP	AST NAMES IF ANY LINES	R WHICH YOU HAVE WORK	TD.
TOOK TEED HONE HOME			THE TOURS	
As YOUR MAILING ADDRESS (1	TO RECEIVE MAIL AT A PRIVATE MAIL BOX	OT A US POSTAL SERVICE BOX.—YOU	MUST SHOW THE NUMBER IN THE "PA	IB#" SPACE) PMB# (IF APPLICABLE)
CITY		STATE/PROV. ZIP OR PO	STAL CODE	COUNTRY (F NOT U.S.A.)
			AAILING ADDRESS	
A9. NAME OF YOUR EMPLOYE	*		MALLING ADDRESS	
CITY		STATE/PROV. ZIP OR PO	OSTAL CODE	EMPLOYER'S TELEPHONE NUM
A10. DATE YOU LAST WORKER	D PFL CLAIM TO BEGIN	WILL RET	URN TO WORK	DID YOU WORK OR WILL YOU CO WORK DURING YOUR FAMILY LEA NO YES
	<u> </u>			NO 115
A17. THE ABOVE-NAMED CAR	E OR BONDING RECIPIENT IS YOU DOMESTIC PARENT GRAN	JR:		
CHILD SPOUSE PARTNE	R PARENT IN-LAW PARD	G CHILD SIRLING C	THER (EXPLAIN)	
		BLE AND A19. HAV	E YOU CLAIMED OR DO YOU FITS FOR ANY PORTION OF	PLAN TO CLAIM WORKERS' COM THE PERIOD COVERED BY THIS CL
A1E. IS ANY OTHER FAMILY M AVAILABLE TO PROVIDE O NO YES	IEMBER READY, WILLING, AND A CARE FOR THE SAME PERIOD YO CLAIMING PFL B	D ARE ENEFITS? NO	YES	
AVAILABLE TO PROVIDE (CARE FOR THE SAME PERIOD YOU CLAIMING PFL B	(s) CONTINUED OR WILL CO	ONTINUE TO PAY YOU	A22. MAY WE DISCLOSE BENEFIT INFORMATION TO YOUR E NO YES
AVAILABLE TO PROVIDE (NO YES A20. DO YOU HAVE MORE THAN ONE EMPLOYER?	CARE FOR THE SAME PERIOD YO CLAIMING PFL B A21/16 YOUR EMPLOYER DURING YOUR FAM	(s) CONTINUED OR WILL CO	ONTINUE TO PAY YOU	INFORMATION TO YOUR E
A20. DO YOU HAVE MORE THAN ONE EMPLOYER? NO YES	CARE FOR THE SAME PERIOD YO CLAIMING PFL B A21/16 YOUR EMPLOYER DURING YOUR FAM	(S) CONTINUED OR WILL C (S) CONTINUED OR WILL C	ONTINUE TO PAY YOU OF PAY:	INFORMATION TO YOUR E

Filing a Paid Family Leave Care Claim



By mail

A properly completed PFL care claim will include:

- ► Part A Statement of Claimant
- ► Page 2 Care Recipient's Authorization
- ► Part C Statement of Care Recipient
- ► **Part D** Physician/Practitioner's Certification

Obtain the *Claim for Paid Family Leave (PFL) Benefits* (DE 2501F) application by ordering through **Online Forms and Publications**, calling 1-877-238-4373, or picking one up at your local SDI office.



	_STA	TEME	rnia VT OF C		L) BO			IDING F	ROVII	DER)						25	01F10	161					
A1, YOU						A2. YOU M M	IR DAT	E OF BIS	TH Y Y	Y	A2	L LANGI NGLISH	JAGE YO ESPAROL	U PREF	ER TO	JSE B(LOW)							
	L							Ш		П				П			Ш						
A4. YOU		L NAM																		П		OUR	
FIRST NAM	╁	П	П			П	M		AST NA	ME	Т	П	П	П	$\overline{}$	П	П		П	Η.		MALE	FEM
A6. YOU	P TELEP	HONE	NUMBER	_	_	#7	A7. ()	THER L	IST N	MES	EANY	LINDE	WHICH	YOU	JAVE	VORKE	,	_		-		_	-
		П	TT	Т	П	11	T	TT	T	П	T.		TT	T			П	Т	П		П		
As YOU	MAILI	NG ADD	RESS (10	RECENT	MAIL AT	A PRIVAT	EMAILE	OK-NO	TAUSP	OSTAL SI	EVICE BO	X—YOUA	ALIST SHOW	VTHENU	MER IN	HE "PMB	₽° SPACE.)	PMB	₽ (IF AF	PLICAB	(E)	
									\perp	П	Ţ	П	П	П	\perp		П			\perp		\perp	Ι
CITY	т	П	П	Т	П	П	Т	П	STATE	/PROV.	ZI	ORPOS	TAL COL	П	4		<u>COU</u>	NTRY 0	FNOT	usa	П	Т	Τ
A9. NAM	E OF YO	DUR FA	PLOYER	_			_					M	AILING	ADDRE	55	-		-		_		_	+
	Ť	П	ΠÏ			П	Т	П	Т	П				П		I		1					Τ
CITY	÷					$\overline{}$			STATE	/PRO\	. ZII	P OR PO	STAL CO	DE			EMPL	OYER*	S TEL	EPHO!	NE NU	MBER	÷
	_			+			_		_	H	_	<u> </u>	4	_	+								_
A10. DA1				П		FL CLA		ANT YO	UR	Н	A12. D/ WI	LL RETU	RETUR	WORK		W	ID YOU ORK DI	URING					
M M	D D	т,	' ' ' '	Н	M A	и D	D Y	Ť	Ť	1 1	мм	D D	Y	\mathbf{T}	4	NO.) YE	S					
				_	_	_	_	_	_		_	- 4	_	_	_	_	_	_					
A14. WHY CAI FAMILY	EFOR		VILL YOU OND WITH CHILD	4		UR WO		URSOR	STOP	WORK	NG?	A	IS. WHA	r is yo	UR OC	CUPATI	ON?			_		_	_
CAI	E FOR MEMBER		OND WITH		OTHER	(EXPLAIN	v)		I		ING?		OR WITH	Ш			Ц	G (CAR	E OR	BONI	DING	RECIPI	ENT)
FAMILY	E FOR MEMBER AL NAA	AE OF P	CHILD ERSON F	OR W	OTHER HOME	YOU A	RE CAI	RING 9	rest R:	MIDDLE				Ш			Ц	G (CAR	Œ OR	t BONI	DING I	RECIPI	ENT)
FAMILY A16. LEG	E FOR MEMBER AL NAA	AE OF P	OND WITH CHILD	OR W	OTHER HOME	YOU A	RE CAI	RING 6	R: GEA	MIDDLE				Ш			Ц	G (CAR	EE OR	BONE	DING I	RECIPI	ENT)
FAMILY A16. LEG	E FOR MEMBER AL NAA	AE OF P	CHILD ERSON F D CARE	OR W	OTHER HOME	YOU A	RE CAI	RING 9	R: GEA	MIDDLE				Ш			Ц	G (CAR	Œ OR	BONE	DING I	RECIPI	ENT)
A16. LEG A17. THE	AL NAA ABOVE SPOUS	AE OF P	ERSON F D CARE STREED DO PARINER	OR W	OTHER THOM ONDIN	YOU A	RE CAI	IS YOU GEAND PAREN	R: CHI	MIDDLE ND SI	BUNG	OI		AIMED	M YO	J ARE BO	ONDING	D CLAI	M W	ORKER	IS' CO!	MPENS	SATIO
A16. LEG A17. THE CHILD A18. IS A	ABOVE SPOUS NY OTH ILABLE NO	AE OF P	ERSON F D CARE STEED DO PARTNER MILY MEA	OR W	OTHER THOM THOM THOM THOM THOM THOM THOM THOM	YOU A YOU A FINT IN Y, WILL E SAME CLAI	PIENT USENT SLAW	IS YOU GEAND PAREN	R: OH	MIDDLE ND SI	BLING	OI OI HAVE BENEI NO	HER (EXPL	AINO AIMED	OR DO	J ARE BO	ONDING PLAN TO HE PERIO	D CLAI	IM WO	ORKER ED BY	IS' CON	MPENS LAIM?	SATIO
A16. LEG A17. THE GHID A18. IS A AVA A20. DO	AL NAM ABOVI SYOUS NY OTH ILABLE NO	AE OF P	ERSON F D CARE STERED DO PARTNER DIELY MEA	OR W	OTHER HOM ONDIN PAE READY OR THE	YOU A	PIENT URENT WHAT PERIOD REPORT OF THE PERIOD REPORT	IS YOU GEAND PARIN DAB DO YOU PFL BEI	R: O GRA OH ARE NEFITS	MIDDLE STATE OF STATE	BLING AT	OI OI HAVE BENEI NO	OR WITH	AINO AIMED	OR DO	J ARE BO	PLAN TO HE PERIO	D CLAI OD CO	IM WO	ORKER ED BY	IS' CO!	MPENS LAIM?	SATIO
A16. LEG A17. THE OHLD A18. IS A AVA A28. DO THA	AL NAA ABOVI SKOUS NY OTH ILABLE NO	AE OF P	ERSON F D CARE STERED DO PARTNER DIELY MEA	OR W	OTHER HOM PAGE READY A23.1	YOU A	PIENT URENT WHAT PERIOD REPORT OF THE PERIOD REPORT	IS YOU GEAD PARIN DARIN DARIN PFL BE	R: O GRA OH ARE NEFITS	MIDDLE STATE OF STATE	BLING AT	OT BENEINO	OR WITH	AINO AIMED	OR DO	J ARE BO	PLAN TO HE PERIO	D CLAI OD CO	IM WO	ORKER ED BY	IS' CONTHIS C	MPENS LAIM?	SATIO
A16. LEG A16. LEG A17. THE OHLD A18. IS A AVA A20. DO THA NO A23. AT	ABOVI SPOUS S SPOUS SPOUS SPOUS SPOUS SPOUS SPOUS SPOUS SPOUS SPOUS SPOUS SPOU	E-NAME OF PERFECT OF PROPERTY	ERSON F D CARE OF STREED DO PARTNER MILY MEA	OR WOOR BOOMMESTIX	OTHER HOM PAR READY SK	YOU A	PIENT READ ING, A PERIOD MING	IS YOU GEAND PARENT OF THE PERSON OF T	R: GRA	MIDDLE SI	APP DO ON W	2. HAVE BENEI NO	OR WITH	H WHO	OR DORTIO	J ARE BO	PLAN TO HE PERIO	O CLAI OD CO	M WOOVERE	ORKER ED BY	IS' CONTHIS C	MPENS LAIM?	SATIO
A16- LEG A17- THE CHILD A18- IS A AVA A20- DO THA NO A21- AT /	AL NAM ABOVI SOLID S	AE OF P E-NAME BEGI TO PRO YES AVE AMPLO ME DURY MED DOF V. and Sign	OND WITH CHILD CHI	OR WOOD BOOK BOOK BOOK BOOK BOOK BOOK BOOK B	OTHER THOM PAR READY READY SK SK LEAV WOR READY	YOU A	PIENT REEN ING. AN PERIOD REMPING A REMPING A TOUR CATION NANCO Chim s	IS YOU GEANN PARENT OF THE PER SHAPE OF	R: GRAFITS LE ANN BITS ARE CUST I (I) GRAFITS	NND SI STINULUS STANDARD STAND	BILING APPLICATION DICATION Family I	03 9. HAVE BENEI NO VENFOI cove bon	YOU CLI	AINO AINO TO PA	OR DOORTIC	J ARE BE	PLAN TO LE PERIOR LE PERIO	D CLAIM MAY WINFORM O	E DISC MATIO YES	ORKER ED BY T CLOSE ON TO	NO S provide	MPENS LAIM? IT PAY!	MEN' YE
A16. LEG ONLY A17. THE CHILD A17. TH	AL NAA ABOVI SPOLIS NY OTH ILABLE NO YOU H N ONE YIS WITH ONE YIS	AE OF P E-NAME REGIS HER FAA TO PRO YES AVE MIC DURY AND D OF V and Signer recipies of d in the 'e' and d in the 'e' and d in the 'e'.	OND WITH CHILD CHI	OR W OOR BO OOR	OTHER THOM THOM ONDING READY OR THE SIC LEAVY AWOR Agraeum (2) aure (a) calon an	YOU A YOU A YOU A YOU A Y, WILL E SAME CLAI E YOU USING X VA ORDIN ORD	PIENT LUENT STAND OF THE PROPERTY OF THE PROPE	IS YOU GEAND PAREN GEAND D YOU GEAND THE SEARCH	R: GEAN ARE NEFIT!	MIDDLY ND SI TODY Im Paid II inform to underse	INITIAL APPLIANCE AP	9. HAVE BENEIN NO CONTROL OF TYPE CONTROL OF T	HER FORP YOU CL YOU CL YES NTINUE RCEMEN RCEMEN Was and or of the claim of the clai	AINO AINO TO PA T AUTH T AUTH T on the control of the control	M YOU OR DOORTIC	D YOU I	AZZ. N. TO LE PERIOD LA LE PERIOD LA LE PERIOD LA LE PERIOD LA LE	O CLAIM OD CO	M WOOVERE	ORKER CLOSE CLOSE CLOSE (4) auding ph	NO BENEF YOUR NO s provide notifie re in payme	MPENS LAIM? IT PAY: EMPLO	MEN OYER
A16. LEG A17. THE CHILD A18. IS A AVA A28. DO THA A24. A27. A27. A27. A27. A27. A27. A27. A27	MEMBER BY OTHER BY OT	AE OF P E-NAME E-NAME ET TO PR YES AVE MM EMPLO And Signer recipies are recipied and recipies are recipied are reci	OND WITH CHILD CHI	OR W OR BO OR BO MBER ARE FO G A L OR BY my 1 above a book of else on Cottle i agree of else on	OTHER (HOM PAR READY OR THE SC SC L LEAV AW OR Agranuate C(2) avaisation are circles are circles are that places that pla	YOU A FYOU A	PIENT UENT STAND OF THE PIENT O	IS YOU GEAND PARTY. IN THIS PROPERTY OF THE PARTY. IN THIS PROPERTY OF THE PARTY. IN THIS PROPERTY OF THE PARTY. I decided in of this is defined and of the color of the c	RE CUST I CIE AN A RE NEFITS O CON I (1) cla E (1) cla I (1) cla E (1) cla I (1	MIDDLY TODY Im Paid inform	APPLIANCE AND APPLIANCE AP	9. HAVE BENEI NO VENEOUS TEST OF THE STATE O	YOU CITIES FOR YES SHOULD BE SHOULD	AINO TO PA	M YOU ORTIC	J ARE BI	AZZ, N. II. N. I	O CLAIM OD CO	M WOOVERE	ORKER CLOSE CLOSE CLOSE (4) auding ph	NO BENEF YOUR NO s provide notifie re in payme	MPENS LAIM? IT PAY! Semple selection of the selection	MEN' YES YES of for our of are one of the control

Filing a Paid Family Leave **Bonding Claim**



By mail

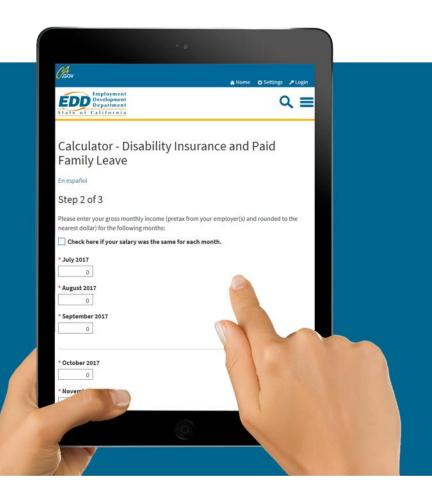
A properly completed PFL bonding claim will include:

- **Part A** Statement of Claimant
- **Part B** Bonding Certification
- Supporting documentation verifying the relationship between you and the new child.

Obtain the DE 2501F application by ordering through **Online Forms and Publications,** calling 1-877-238-4373, or picking one up at your local SDI office.



Calculating the Benefit Amount



Your weekly benefit amount is determined by your highest quarter of earnings in your "base period" (wages subject to SDI tax earned 5-18 months prior to your claim start date).

The "base period" covers a 12-month period and is broken into 4 consecutive quarters. For example, if your PFL claim begins in April, May, or June, your weekly benefit amount is calculated from your highest quarter of earnings paid to you between January 1 and December 31 of the prior year.

Simplify this process by using the **Disability Insurance and Paid Family Leave Weekly Benefits Calculator** to estimate your weekly benefit amount.



Determining Paid Family Leave Eligibility

Have you paid into California's SDI program (usually noted as CASDI on a paystub) in the past 5-18 months prior to taking leave?

- ► "YES" You are most likely eligible for benefits.
- ► "NO" Not all employees pay into SDI, thus you are not eligible for these programs.

Review paystubs before assuming eligibility.

Eligibility is **not** based on length of service or the number of employees your company has on staff.

Citizenship and immigration status do not affect eligibility.

Payment is not guaranteed until the claim has been approved by the Employment Development Department (EDD).

Only 8 weeks of benefits can be claimed per 12-month period.



Employment Status and Paid Family Leave



Your eligibility is determined by whether you have paid into California's SDI in the past 5-18 months.




If unemployed, you
must have collected Unemployment
Insurance and/or be actively looking
for work to qualify for PFL.

You may still qualify for PFL if you are seasonal, part-time, or unemployed.



If self-employed, you may be eligible if you are contributing to the Disability Insurance Elective Coverage program.





Job Protections





Job Protections (Cont.)

Laws that may apply while receiving DI or PFL benefit payments:

- ► Family and Medical Leave Act (FMLA)
- ► California Family Rights Act (CFRA)
- ► New Parent Leave Act (NPLA)
- ► Fair Employment and Housing Act (FEHA)
- Pregnancy Disability Leave (PDL)

Speak with your employer to obtain unpaid job-protected leave. Visit the **California Department of Fair Employment and Housing** and the **U.S. Department of Labor** to learn more.





For more information, visit:

edd.ca.gov/paidfamilyleave

► CaliforniaPaidFamilyLeave.com

Contact EDD

► English: 1-877-238-4373

Spanish: 1-877-379-3819

Cantonese: 1-866-692-5595

► Vietnamese: 1-866-692-5596

► Armenian: 1-866-627-1567

► **Punjabi:** 1-866-627-1568

► Tagalog: 1-866-627-1569

► TTY: 1-800-445-1312

The EDD is an equal opportunity employer/program. Auxiliary aids and services are available upon request to individuals with disabilities. Requests for services, aids, and/or alternate formats need to be made by calling 1-866-490-8879 (voice). TTY users, please call the California Relay Service at 711.





Tell Your Paid Family Leave Story

California PFL allows you to be there for the moments that matter.

Share your PFL story on Instagram

@CA_PFL O

#MomentsMatter

#PFL

#PaidLeave

#CAPFL

#CAPaidFamilyLeave

