

Assistance Programs for Workers during COVID-19

EDD Programs www.edd.ca.gov

Webinar

May 1, 2020





EDD Programs Providing Assistance to Workers

State Disability Insurance Program:

- 1. Short-term Disability Insurance (DI)
- 2. Paid Family Leave (PFL)



Unemployment Insurance Program:

- 1. Regular Unemployment Insurance (UI)
- 2. CARES Act Special Legislation due to COVID-19
 - Federal Pandemic Unemployment Compensation (FPUC), also referred to as Pandemic Additional Compensation (PAC).
 - Pandemic Unemployment Assistance (PUA).
 - Pandemic Emergency Unemployment Compensation (PEUC).

Unemployment Insurance Basics



Online edd.ca.gov/UI_Online

By Phone *English 1-800-300-5616*

By Fax or Mail Paper UI Application

- Partial income replacement for employees who have lost their jobs or have had their hours reduced due to no fault of their own.
- Claimants must be able, available, and actively looking for work.*
- Funded by employers at no cost to employees.
- Weekly benefit amounts (WBA) range from \$40 to \$450 based on earnings.

^{*}Special Provisions due to COVID-19.

The Federal CARES Act and Unemployment Insurance

The CARES Act provides additional UI benefits to claimants including:



- Federal Pandemic Unemployment Compensation (FPUC), also referred to as Pandemic Additional Compensation (PAC) by the EDD.
 - ✓ Additional \$600 stimulus payment in addition to your weekly benefit amount.
- 2. Pandemic Unemployment Assistance (PUA).
 - ✓ Benefits for those who don't usually qualify for regular UI benefits, such as business owners, the self-employed, and independent contractors.
- 3. Pandemic Emergency Unemployment Compensation (PEUC).
 - ✓ Up to 13 weeks of extended benefits.

Pandemic Additional Compensation

- Who is eligible for the \$600 per week stimulus payment?
 - ✓ Claimants who are eligible for at least \$1 of benefits on their claim.
 - ✓ Claimants who have regular UI, Work Sharing, PEUC, and PUA claims.
- Automatically added to the weekly benefit amount each week.
- Available from March 29, 2020, through July 25, 2020.

Pandemic Unemployment Assistance

- Who is eligible for PUA benefits?
 - ✓ Business owners, self-employed individuals, and independent contractors.
 - ✓ Claimants with a regular UI claim who have exhausted their benefits.
 - ✓ Individuals with a limited work history or who could not begin a new job due to COVID-19.
 - ✓ Claimants with a current false statement (FS) penalties or other specified disqualifications on their regular UI claim.
- Provides up to 39 weeks of benefits with no waiting period.
- Available from February 2, 2020, through December 26, 2020.

Pandemic Emergency Unemployment Compensation

- Who is eligible for PEUC?
 - ✓ Individuals who have exhausted their regular UI claims.*
- Provides an additional 13 weeks of extended benefits.
- Available from March 29, 2020, through December 26, 2020.
- The EDD is working to get this extension operational just as soon as possible.
- Workers are encouraged to monitor EDD's website for continuing updates and application instructions.

^{*}In California, regular UI benefits are paid for up to 26 weeks within a one-year timeframe.

www.edd.ca.gov

EDD Website Navigation – COVID-19





Jobs

Find job services and training available to you.



Claims

File a claim for unemployment, disability, or paid family leave benefits.



Employers

Manage your tax account and find important resources to succeed.

Coronavirus 2019 (COVID-19)

En español

California is responding to the spread of a respiratory illness caused by a new coronavirus (COVID-19). While investigations to learn more about the virus are ongoing, workers and employers should review their health and safety procedures to help prevent exposure to the virus.

The EDD provides a variety of support services to people who have lost their jobs or have had their hours reduced due to the impacts of COVID-19 in California. For faster and more convenient access to those services, we encourage the use of our online options.

For the latest Unemployment Insurance (UI) claim data available, visit the Newsroom.

If you already filed for UI, refer to our <u>step-by-step chart</u> for what to expect through the course of your claim for receiving benefit payments as long as you're eligible.

Getting Started: COVID-19 Benefits

Learn what benefits are available, how to apply, and what to expect after applying.

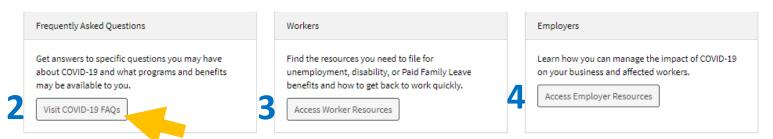
COVID-19 Unemployment Benefits Guide

Latest News

We have reviewed the federal CARES Act and are pleased to report that on Sunday, for the week ending April 11, the EDD will begin issuing the new \$600 additional unemployment benefit payments funded by the federal government. Visit the Latest News for Workers for the details.

- In addition, the EDD has launched a new <u>Pandemic Unemployment Assistance</u> page to keep you informed of eligibility requirements and the around-the-clock effort to build this new
 program from the CARES Act. This complex program to serve those who don't usually qualify for regular Unemployment Insurance (UI) benefits, including businesses and the selfemployed, has to be developed and could rival the size of the current UI program EDD administers for unemployed workers.
- The EDD will also keep you posted on the CARES Act provision establishing a new 13-week extension of benefits paid for by the federal government when someone exhausts their
 regular state UI claim between March 29, 2020 and the end of 2020. This too also requires an extensive effort to implement these new extended benefits.

For more detailed updates, visit Worker Resources or Employer Resources.



Resources

Employment Resources

- Labor and Workforce Development Agency Resources for employers and workers including workers' compensation and paid sick leave.
- · Labor Commissioner's Office FAQs Employee leave options, compensation, and salary.
- Department of Fair Employment and Housing Job protection and employment discrimination.
- . OnwardCA One-stop resource for Californians impacted by job loss during the COVID-19 pandemic.

Additional Resources

COVID-19 Webpage

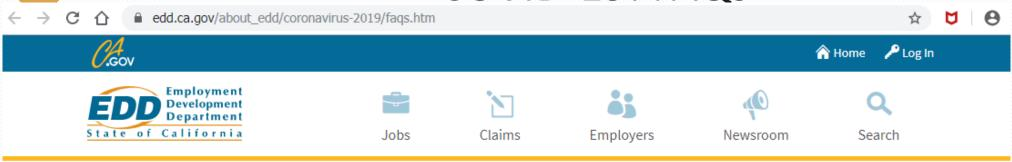
1. Unemployment Benefits Guide

2. FAQs

3. Worker Resources

4. Employer Resources

5. Labor and Workforce Development Agency



Coronavirus 2019 (COVID-19) FAQs

En español

COVID-19 main page

The following information provides you general guidance as to what programs are available and what situations may be applicable to your circumstances. We encourage you to apply for the program you believe best fits your needs and the EDD will determine your eligibility for benefits.

- Unemployment Insurance Benefits
- · Disability or Paid Family Leave Benefits
- Employer Information
 - o COVID-19: WARN FAQs

Show All

Getting Started: COVID-19 Benefits

Learn what benefits are available, how to apply, and what to expect after applying.

> COVID-19 Unemployment Benefits Guide



Scroll down

Unemployment Insurance Benefits

What benefits are available if I am subject to quarantine, am not ill, and am not

Unemployment Insurance Benefits

What benefits are available if I am subject to quarantine, am not ill, and am not found eligible for a Disability Insurance claim?

Can I file an Unemployment Insurance claim if I am self-employed, an independent contractor, or gig worker?

Can I still qualify for Unemployment Insurance benefits if my EDD notice shows that I have \$0 in benefits available?

Would I qualify for benefits if I choose to stay home from work due to underlying health conditions and concerns about exposure to the virus?

Show All

Benefits Guide

Unemployment Insurance Benefits

What benefits are available if I am subject to quarantine, am not ill, and am not found eligible for a Disability Insurance claim?

You are encouraged to apply for Unemployment Insurance (UI) benefits if you are unemployed, which includes reasons such as:

- · Your hours are reduced due to the quarantine.
- · You were separated from your employer during the quarantine.
- You are subject to a quarantine required by a medical professional or state or local health officer.

You can be eligible for benefits if you have enough earnings over the past 12-18 months and meet other <u>eligibility criteria</u>. The <u>Governor's Executive Order</u> waives the one-week unpaid waiting period, so you can collect UI benefits for the first week you are out of work. If you are eligible, the EDD processes and issues payments within a few weeks of receiving a claim.

EDD representatives may need to set up a phone interview with you to collect more details.

www.edd.ca.gov

EDD Website Navigation – COVID-19





Jobs

Find job services and training available to you.



Claims

File a claim for unemployment, disability, or paid family leave benefits.



Employers

Manage your tax account and find important resources to succeed.

Guide to applying for unemployment benefits in California

Learn what type of benefits you qualify for and how to apply for them.

If you lost your job or had your hours reduced, and meet eligibility requirements, you may be eligible to receive Unemployment Insurance (UI) benefits from California's Employment Development Department (EDD).

First register or log in at Benefit Programs Online, then apply for unemployment benefits on UI Online™.

Register or log in at Benefit Programs Online



Start here

What you need before you apply

How to apply

After you submit your application

Receive your benefits

More Resources

Start here

Tips for applying on UI Online

- Everyone (UI and PUA applicants) uses the same form. Register or log in with Benefit Programs Online and click "File New Claim."
- File a new claim if you have already applied for UI but are eligible
 for PUA because you are a business owner, independent
 contractor, self-employed worker, freelancer, or gig worker
 affected by COVID-19, and you have not already appealed a \$0
 award notice, been asked to verify your identity, or requested a
 wage investigation.
- · If you are a small business owner, independent contractor, self-

Start here What you need before you apply How to apply After you submit your application Receive your benefits More Resources

Start here

Tips for applying on UI Online

- Everyone (UI and PUA applicants) uses the same form. Register or log in with Benefit Programs Online and click "File New Claim."
- File a new claim if you have already applied for UI but are eligible for PUA
 because you are a business owner, independent contractor, self-employed
 worker, freelancer, or gig worker affected by COVID-19, and you have not already
 appealed a \$0 award notice, been asked to verify your identity, or requested a
 wage investigation.
- If you are a small business owner, independent contractor, self-employed worker, freelancer, or gig worker, here's how to answer key questions in the application form:
 - on the Employment History screen when you supply your last employer information, select No.
 - on the Availability Information page, answer question 7 with No.
 - on the Disaster Information page, answer question 1a.3 with "You are an independent contractor." If you got paid in cash, select "None of these options apply to me."

Start here

What you need before you apply

How to apply

After you submit your application

Receive your benefits

More Resources

What you need before you apply

1. Evidence of citizenship or authorization to work in the United States

You will need all of following:

- · Social Security number
- · California driver's license OR identification (ID) card
- Be a US citizen OR have a green card OR have a visa that allows you to work in the US OR have an Alien Registration Number

You must be authorized to work in the US to receive unemployment benefits. If you are not a US citizen, have information from your employment authorization document ready.

2. Information about your work history

Your work history affects the amount of benefits you receive each week. Submitting accurate information helps us process your claim faster. You will need:

- Work history from the last 18 months. This includes the name of any companies as
 they appear on your paycheck, the dates of employment, hours worked per week, the
 total wages you earned before taxes were taken out (gross wages), hourly rate of pay,
 and the reason you are no longer working.
- Specific information from your last employer or company. This includes your
 employer's name, mailing address, phone number, supervisor's name, total wages you
 earned before taxes were taken out (gross wages) for the last week you worked, and
 the reason for your unemployment.

Federal and military documents

- If you are a former federal employee, have your Notice to Federal Employees About Unemployment Insurance (Standard Form 8) ready.
- If you served in the military in the last 18 months, have your Certificate of Release or Discharge from Active Duty (DD 214) ready.

Start here

What you need before you apply

How to apply

After you submit your application

Receive your benefits

More Resources

How to apply

1. Register with Benefit Programs Online

The fastest way to apply for all unemployment benefits is through UI Online. After you have registered for a Benefit Programs Online account, you can get started on UI Online. You can still apply for UI by phone, mail, or fax.

Register or log in at Benefit Programs Online

2. Submit your application

Filling out employment information for COVID-19 claims in UI Online

- If you have been laid off or had hours cut back as a direct result of COVID-19, under the
 first dropdown menu in the Additional Information section, select Laid Off/Lack of
 Work as your reason for separation. Then select Out of Work Due to COVID-19.
- Submit the first date you were affected by COVID-19. We will back pay you for the
 weeks you are eligible to receive benefits. PUA supports claims between February 2,
 2020 and December 26, 2020. Claims between March 29 and July 25, 2020 are eligible
 for an additional, taxable \$600 every week.

Tips for applying on UI Online

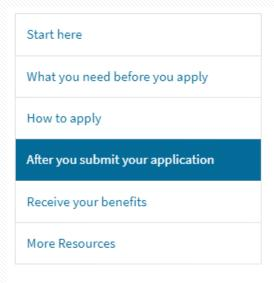
These will help your claim get processed faster.

- · Include all employment information.
- · Check for spelling errors or mismatched employer names.
- Confirm your Social Security number and California Driver's License or ID number. (Check that this information matches your tax forms.)
- · If you recently moved, make sure your address is current on the IRS website.

Note: For business owners, independent contractors, self-employed workers, freelancers, gig workers: complete your employment information under the **Additional Information** section. Submit your net annual income for last year under the **Natural Disasters** question.

If you were previously approved for UI

Restart your old claim. If your UI application was approved within the past 12 months and you stopped receiving benefits, you don't need to submit a new application. If your claim is more than 12 months old, you will need to file a new claim.



For business owners, independent contractors, self-employed workers, freelancers, gig workers:

If you qualify for PUA, your initial weekly benefit amount will be \$167 for claims starting February 2, 2020. Claims between March 29 to July 25 will have an additional, taxable \$600. Your total benefits will last for 39 weeks (including any regular UI and extended benefits you might qualify for).

Once we verify your income, your weekly benefit amount may increase. Any increase will also apply retroactively. We will notify you of any increase you are entitled to receive.

Note: You will be paid benefits from the date you became unemployed as a result of COVID-19, regardless of when you submitted your claim application.

After you submit your application

1. We'll confirm your application and weekly benefit amount via email and postal mail

- You may receive an email confirming that you were automatically registered in UI
 Online. This allows you to fully access information about your claim and to certify for continued benefits online.
- If you're not automatically registered in UI Online, you'll receive a notice in the mail
 with your EDD Customer Account Number. Use the account number to finish
 registering for full UI Online access.
- After you submit your initial application, EDD will confirm your application and weekly benefit amount via postal mail. You should receive this within two weeks.
 We'll let you know what your weekly benefit amount (WBA) is, based on our wage records. For an initial estimate of your weekly benefit amount, use our UI benefit calculator.

If we need more information from you to complete your claim, we may call you or mail you a notice. If we are unable to verify your identity or your wages, our system might determine your estimated WBA to be \$0.00. If this happens, we may need more time to process your claim.

After you submit your application

Start here

What you need before you apply

How to apply

After you submit your application

Receive your benefits

More Resources

2. Certify for your first benefit payment

Note: Certification is **not required** at this time for benefits with week ending dates of March 14 through May 9, 2020. The EDD will contact you at a later date to certify for these weeks.

When you are required to certify, here's what you'll need to do:

- Certify your claim in UI Online once you're registered. You will also be required to
 certify your claim every two weeks.
- You can answer "No" when we ask whether you are looking for work, due to
 COVID-19. If you meet all other eligibility requirements, you will still receive benefits.

What is certification?

Certification is the required process of updating the EDD every two weeks with your unemployment status with basic eligibility information:

- Are you physically able to work?
- · Are you available for work?
- · Are you ready and willing to accept work immediately?
- Did you refuse work?
- Did you work and earn wages?

The fastest way to certify is on UI Online. You can also do this by phone by calling 1-866-333-4606, or by mailing the paper form.

Note: Certification is **not required** at this time for benefits with week ending dates of March 14 through May 9, 2020. The EDD will contact you at a later date to certify for these weeks.

3. Upload your resume in CalJOBS

Note: We understand that it's a difficult time to look for a job right now. You are currently **not required** to upload your resume to CalJOBS, during the COVID-19 pandemic.

Start here

What you need before you apply

How to apply

After you submit your application

Receive your benefits

More Resources

Receive your benefits

1. We will issue you an EDD Debit Card[™]

Benefit payments for Unemployment Insurance, Pandemic Unemployment Assistance (PUA), Disability Insurance, and Paid Family Leave are all made using the EDD Visa Debit Card.

Typically, it will take about a week after you certify before you receive your first benefit payment. If you applied for PUA, your EDD Debit Card will be issued within 24-48 hours after you submit your application.

Due to the high volume of claims, it may take a few extra days to receive your EDD Debit Card in the mail.

To set up direct deposit, visit the Bank of America EDD Debit Card website.

For more information on the EDD Debit Card, visit EDD Debit Card.

About your EDD Debit Card

- If you were issued an EDD Debit Card in the last three years, you will receive your benefit payments on that card. If your card has expired, a new card will automatically be sent to you once funds are available.
- If you lost your EDD Debit Card, contact Bank of America at 1-866-692-9374 (TTY: 1-866-656-5913). It may be difficult to reach a representative by phone due to high call volumes. We appreciate your patience.
- Download the Bank of America Prepaid Card app from any app store to keep track of your EDD Debit Card payments and balance information.
- Note: Bank of America representatives cannot answer questions about your claim or pending payments.

Receive your benefits

Start here

What you need before you apply

How to apply

After you submit your application

Receive your benefits

More Resources

2. Certify your claim every two weeks

Note: Certification is **not required** at this time for benefits with week ending dates of March 14 through May 9, 2020. The EDD will contact you at a later date to certify for these weeks.

To continue receiving benefit payments, you'll need to certify your unemployment status every two weeks via UI Online for the fastest and most secure way to obtain benefits.

What is certification?

Certification is the required process of updating the EDD every two weeks with your unemployment status with basic eligibility information:

- Are you physically able to work?
- · Are you available for work?
- Are you ready and willing to accept work immediately?
- Did you refuse work?
- Did you work and earn wages?

The fastest way to certify is on UI Online. You can also do this by phone by calling 1-866-333-4606, or by mailing the paper form.

Note: Certification is **not required** at this time for benefits with week ending dates of March 14 through May 9, 2020. The EDD will contact you at a later date to certify for these weeks.

All claims from March 29 to July 25, 2020 will include an additional \$600 every week

The EDD will automatically add \$600 every week certified to eligible claimants from March 29 to July 25, 2020. These funds are part of the Federal Pandemic Unemployment Assistance (FPUC) program, also referred to as Pandemic Additional Compensation (PAC).

UI benefit payments have been extended for COVID-19 claims

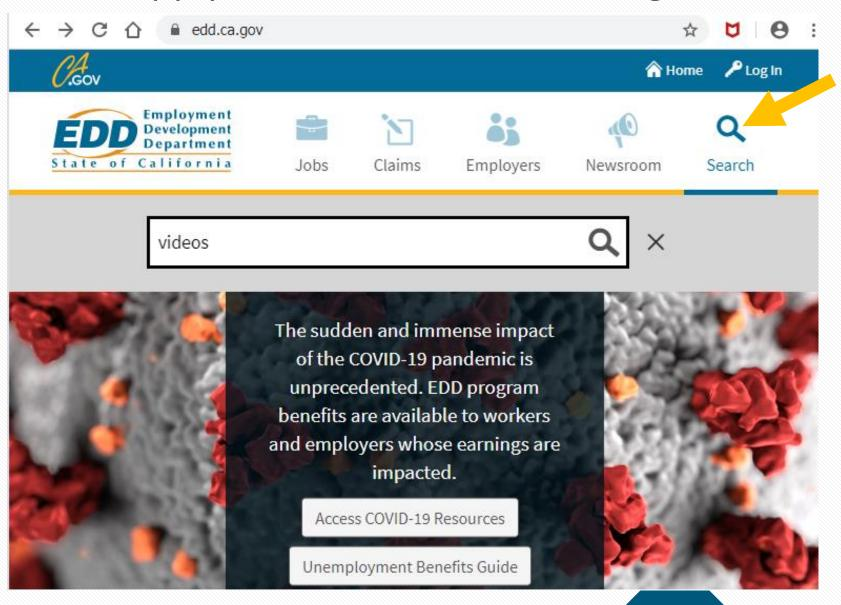
The EDD provides up to 26 weeks of UI benefits to eligible claimants. Once the EDD has implemented a new federal extended benefit program, you may be eligible to extend your benefits an additional 13 weeks, to a total of 39 weeks. These funds are part of the Pandemic Emergency Unemployment Compensation (PEUC) program.

The EDD is still working to implement this program which will take effect retroactively to March 29, 2020. In the interim, individuals who have exhausted their benefits on their regular UI claim may be eligible to receive benefits on a PUA claim.

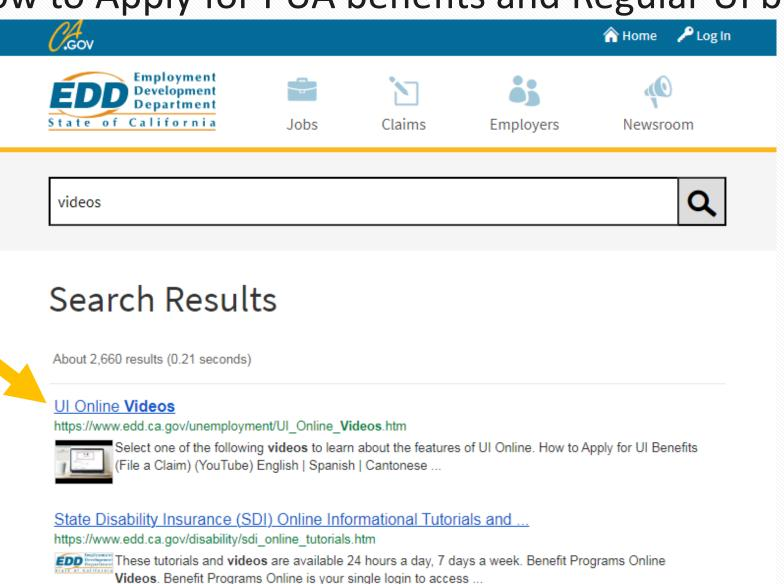
EDD Webpage Chatbot



How to Apply for PUA benefits and Regular UI benefits Online



How to Apply for PUA benefits and Regular UI benefits Online



How to Apply for PUA benefits and Regular UI benefits Online UI Online SM Videos

En español

Select one of the following videos to learn about the features of UI Online.

- How to Apply for UI Benefits (File a Claim) (YouTube) English | Spanish | Cantonese | Vietnamese |
 Mandarin
- Benefit Programs Online: Overview and Registration for New Users (YouTube)
- UI Online Overview and Registration (YouTube) English | Cantonese | Mandarin | Spanish |
 Vietnamese
- · Certify for Continued Benefits (YouTube) English | Cantonese | Mandarin | Spanish
- Certify for Continued Benefits with UI Online Mobile (YouTube) English | Cantonese | Mandarin |
 Spanish
- Reopen Your Claim (YouTube) English | Cantonese | Mandarin | Spanish
- Ask a Question Through Your UI Online Account (YouTube)
- How to Reschedule Your Phone Interview (YouTube)
- Reporting Wages and Earnings (YouTube) English | Spanish
- Reporting Entertainment Industry Earnings (YouTube)
- Reporting Self-Employment and Commissions (YouTube)
- Reporting Bonuses, Pensions and Other Types of Income using UI Online (YouTube) English
 Spanish
- Access Tax Information Form 1099G (YouTube) English | Spanish
- View Detailed Payment Information Using UI Online (YouTube) English | Spanish
- Update Your Personal Profile (YouTube)
- <u>UI Online: Update Your Email, Password, Security Questions and Personal Image (YouTube)</u>

To begin, visit: edd.ca.gov

How to Apply for PUA benefits and Regular UI benefits Online

O.Gov















Search




Select "Claims"



Jobs

Find job services and training available to you.



File a claim for unemployment, disability, or paid family leave benefits.



Employers

Manage your tax account and find important resources to succeed.



How to Apply for PUA benefits and Regular UI benefits Online













Claims Employers Newsroom Search

Claims

En español

The EDD manages the Unemployment Insurance (UI) and State Disability Insurance (SDI) programs for the State of California.

SDI includes Disability Insurance (DI), Paid Family Leave (PFL), and the Nonindustrial Disability Insurance (NDI) programs. NDI includes DI and Family Care Leave (FCL).

Claimants and employers must understand their roles and responsibilities in making sure that information is reported accurately and the correct benefits are paid. Committing fraud has serious outcomes. Learn more on Fraud and Penalties: What You Need to Know or review our Recent Fraud Convictions.

EDD Related Programs: Unemployment | Disability Insurance and Paid Family Leave

UI OnlineSM Tip

Due to current events, we are experiencing a large increase in claims filed and are extending our staff resources to keep up with the demand. For faster service, use <u>UI Online</u> to file your claim, certify for benefits, and get payment information. You can also ask questions about your claim using UI Online by selecting **Contact Us** at the top of your homepage.

Thank you for your patience.

Access COVID-19 Resources

Select "File a New UI Claim"

Unemployment Insurance

- File a New UI Claim
- UI Benefit Calculator
- · Certifying for Unemployment Benefits
- California Training Benefits
- Pandemic Unemployment Assistance

Disability Insurance

- Disability Insurance (DI) Overview
- Am I Eligible for DI Benefits?
- · Options to File for DI Benefits (Online or by Mail)
- How to File a DI Claim in SDI Online
- · Disability Insurance Claim Process
- DI FAQs
- SDI for State Employees







En español

Creating a secure Benefit Programs Online account with the Employment Development Department (EDD) gives you access to UI OnlinesSM for Unemployment Insurance claims and SDI Online for Disability Insurance and Paid Family Leave claims. Visit the UI Online, SDI Online, and Benefit Programs Online pages for more detailed information.

To use Benefit Programs Online, you can log in OR register below. For optimal experience, make sure you are using the latest version of Chrome or Firefox browser.

Indicates required field

Login

If you already have a Benefit Programs Online account or just registered, enter your email and select Log In below.

* Email

Log In

New Registration

If you do not have an existing account in Benefit Programs Online, SDI Online, and/or UI Online, select Register.

Register

Log in to your existing account or register for a new account.

Skip to Conten

Help | Benefit Programs Online | Log Out



Employment Development Department

UNEMPLOYMENT INSURANCE AND PANDEMIC UNEMPLOYMENT ASSISTANCE CLAIM FILING INSTRUCTIONS

Read the information below to learn important tips and instructions before you file your Unemployment Insurance or Pandemic Unemployment Assistance (PUA) claim. Check the box at the bottom of the page once you have read all the information and select Next to file a new Unemployment Insurance claim.

*Indicates required field

If you are a business owner, independent contractor, self employed, or gig worker and are directly impacted by the COVID-19 pandemic, you can submit an Unemployment Insurance (UI) application and the Department will determine if you meet the criteria for UI or PUA.

Apply for benefits as soon as you are unemployed, or working less than full-time. Unemployment Insurance claims are valid for one year and take effect on the Sunday of the week when you file your claim. For Unemployment Insurance purposes, a week begins on a Sunday and ends on the following Saturday.

Important: The first week after you file your claim is normally a seven day waiting period. Benefits cannot be paid for this week. However, you must certify for benefits to satisfy the waiting period requirement.

Note: If you filed an Unemployment Insurance claim less than 12 months ago and stopped certifying for benefits, you must reopen your existing claim. To reopen your claim, select **Previous** to return to UI Online and select **Register or Manage**.

BUSINESS OWNER, SELF-EMPLOYED, INDEPENDENT CONTRACTOR or GIG WORKER:

Submit a UI application

Department will determine if UI or PUA.

IMPORTANT

If you are filing for benefits under the Pandemic Unemployment Assistance (PUA) program, read this important information.

If you are a business owner, self-employed, or independent contractor, select "No".



Employment Development Department







3 Employment History



5 Summary

6 Confirmation

Provide the legal name or Doing Business As (DBA) name of the employer that you worked for most recently regardless of the length of time you worked for that employer or whether or not you have been paid.

If you worked today, you should indicate the name of the employer you worked for today.

BUSINESS OWNER, SELF-EMPLOYED, INDEPENDENT CONTRACTOR or GIG WORKER: If you had no employment wages (for example, if you did not receive a W-2) in the last 18 months, and are applying for PUA, then click No below. However, if you believe you should have had wages reported by an employer and you want to list that employer (which means you are applying for regular UI), then click Yes below. Also, if you had employment (for example, an employer provided you a W-2) in the last 18 months, you should indicate that you did work for that employer.

TEMPORARY ASSIGNMENT/JOB: If you last worked on a temporary assignment/job, enter the name of the temporary employer as your last employer. If you last worked a temporary job through a temporary agency, enter the name of the temporary agency as your last employer.

MULTIPLE EMPLOYERS: If you worked for more than one employer on the same day (example – one in the morning, and one in the afternoon): Enter the legal name or DBA of the employer that you worked for last on that day.

*Indicates required field

Employment History

*Did you work for any employer in the last 18 months? Please see above instructions if you
were a business owner, self-employed, independent contractor, or gig worker.

○Yes ○N

Previous

Cancel

Save

Back to Top

Contact EDD

Conditions of Use

Privacy Policy

Accessibility



Employment Development Department

Last Employer Information





3 Employment History 4 Additional Information

5 Summary

6 Confirmation

Provide additional details in the Last Employer Information section and select Next.

*Indicates required field

Last Employer

Employer Name

Employer Mailing Address

Employer Physical Address

Action

You indicated you did not work for any employer within the last 18 months. If you would like to change your response, select Modify.

Modify

Previous

Save as Draft

Cancel

Next

Select "Next" to continue.

Back to Top

Contact EDD

Conditions of Use

Privacy Policy

Accessibility

Copyright @ 2018 State of California

did not work for an employer and would have no employment wages in the last 18 months.

Verify that you

have indicated you













6 Confirmation

Answer the disaster-related question(s) and select Next to continue.

*Indicates required field

 *Are you unemployed as a direct result of a recent disaster (for example: COVID-19, earthquake, flood, mudslide, or fire) in California?

1a. Select the type of disaster

- 1a.1.What is your annual income for calendar year 2019? If you are a business owner, self-employed, independent contractor or gig worker provide your net annual income for calendar year 2019.
- 1a.2. Provide the date your business, employment, or self-employment was interrupted as a direct result of COVID-19. For example, the date your business closed, or the date your hours were reduced, or the date you were furloughed or placed on leave of absence without pay, or the date you were going to start work but couldn't due to COVID-19.

ra.b. ociect are option for now you were impacted by are occurs to pandenii

● Yes ○ No

03/08/2020 (I M/DD/YYYY)

- rou have been diagnosed with COVID-19.
- You have COVID-19 symptoms and are seeking a diagnosis.
- A member of your household has COVID-19.
- You are taking care of your family or household member who has COVID-19.
- You had to quit your job as a direct result of COVID-19.
- Your place of employment is closed as a direct result of COVID-19.
- You cannot reach your workplace because of a quarantine as a direct result of COVID-19.
- You cannot reach your workplace because your health care provider advised you to quarantine due to COVID-19 concerns
- You cannot work because you have primary responsibility for caring for a child or another person and their school or care facility is closed as a direct result of COVID-19.
- You had a definite date to start a job that is no longer available as a direct result of COVID-19.
- You had a definite date to start a job but cannot reach that job
- as a unecuresum of COVID-19.
- You are an independent contractor with reportable income (ex. IRS Form 1099) and you are forced to stop working because COVID-19 has severely limited your ability to continue performing your customary work activities.
- because the head of household died as a direct result of COVID-19.
- O None of these options apply to me.

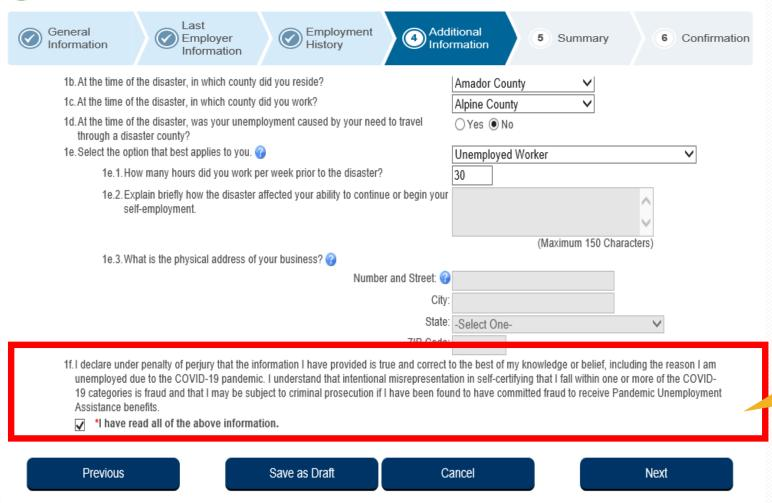
BUSINESS OWNER, SELF-EMPLOYED, INDEPENDENT CONTRACTOR or GIG WORKER:

Submit calendar year 2019 Income

Option for:

BUSINESS OWNER, SELF-EMPLOYED, INDEPENDENT CONTRACTOR or GIG WORKER with reportable income (ex. IRS Form 1099)

Disaster Information



Declaration under penalty of perjury that the information I have provided is true and correct.

Unemployment Insurance Application Summary













Disaster Information Edit

 Are you unemployed as a direct result of a recent disaster (for example: COVID-19, earthquake, flood, mudslide, or fire) in California?

1a. Se

- 1a.1. What is your annual income for calendar year 2019? If you are a business owner, self-employed, independent contractor or gig worker provide your net annual income for calendar year 2019.
- 1a.2. Provide the date your business, employment, or self-employment was interrupted as a direct result of COVID-19. For example, the date your business closed, or the date your hours were reduced, or the date you were furloughed or placed on leave of absence without pay, or the date you were going to start work but couldn't due to COVID-19.

pandemic.

1b. At the time of the disaster, in which county did you reside?

- 1c. At the time of the disaster, in which county did you work?
- 1d. At the time of the disaster, was your unemployment caused by your need to travel through a disaster county?

1e. Select the option that best applies to you.

- 1e.1. How many hours did you work per week prior to the disaster?
- 1e.2. Explain briefly how the disaster affected your ability to continue or begin your self-employment.
- 1e.3. What is the physical address of your business?

Yes

COVID-19 30000

03/08/2020

You are an independent contractor with reportable income (ex. IRS Form 1099) and you are forced to stop working because COVID-19 has severely limited your ability to continue performing your customary work activities.

Amador Count

Alpine County

NΟ

Unemployed Worker

30

Number and Street

Summary page for customers to review information they provided.

OCONFIRMATION - CLAIM FILED













TEST TEST

Your application for benefits has been submitted. Your confirmation number is: 1283 Keep this number for your records.

Important: Update your résumé in CalJOBS to avoid a possible delay in your benefits.

It is your responsibility to read the following information.

- Pandemic Unemployment Assistance (PUA)
- · Eligibility Determination Interview
- Prior Disqualification or Overpayments

- EDD Debit Card
- · Work Search Requirement
- CalJOBS
- · Out-of-State Residents

- · Reporting Wages
- UI Online
- · California Training Benefits
- · Rate Your Experience

Important Notices You Will Receive from the EDD

bu will receive the following Unemployment Insurance claim materials in the mail by 04/26/2020.

Notice of Unemployment Insurance Claim Filed (DE 1101CLMT); Summarizes the information you provided when you filed your claim. This information will

Scroll down

Back to Top

Pandemic Unemployment Assistance (PUA)

If you are determined to be eligible for PUA, you will receive a *Notice of Pandemic Unemployment Assistance Award* (DE 429PUA) and an Employment Development Department Customer Account Number notice (DE 5614). You may also receive an email welcoming you to UI Online where you can complete your required certifications for PUA benefits every two weeks. For more information, visit the Pandemic Unemployment Assistance page.

Back to To

Benefit Programs Online

Print

Confirmation Receipt:

The claimant is shown this page, which is a confirmation that their claim has been filed.

Additional PUA information

Thank You for your time!

The EDD is an equal opportunity employer/program. Auxiliary aids and services are available upon request to individuals with disabilities.